

Color Variants CX482100 Frameless Width 80 cm

Included accessories

1 x wireless temperature sensor for cooktop.

### CX482100 Full surface induction cooktop 400 series Frameless Width 80 cm

One single large cooking surface Free positioning of cookware All sizes and formats of cookware can be used TFT touch display for an intuitive control of all functions Cooking sensor function for temperature control in pots Professional cooking function Max. power output for big cookware of up to 5.5 KW Frameless for flush mounting

#### Cooking zones

Up to 5 items of cookware can be placed simultaneously on the cooktop. One unique cooking surface of 2750 cm<sup>2</sup>.

## Handling

Easy to use colour graphic TFT touch display with use indications. Electronic power control in 17 output levels.

#### Features

Cooking sensor function. Professional cooking function. Dynamic cooking function. Teppan Yaki function. Booster function for pots. Booster function for pans. Keep warm function. Individual pot detection. Cooking timer for each cooking position. Stopwatch. Short-term timer. Information key with use indicators. Power management.

Safety

Main switch. Child lock. Safety shut-off. Pause function.

#### Planning notes

Appliance must be fixed from underneath. The bearing capacity and stability, in the case of thin worktops in particular, must be supported using suitable substructures. Take into account the appliance weight and additional loads. Installation is possible in worktops made of stone, synthetics or solid wood. Heat resistance and watertight sealing of the cut edges must be observed. Concerning other materials please consult the worktop manufacturer. The groove must be continuous and even, so that uniform placing of the

Joint width may vary due to dimensional tolerances of the glasket is ensured. Do not use discontinuous lining. Joint width may vary due to dimensional tolerances of the glass ceramic cooktop and the worktop cut-out. Operates with magnetic (induction) iron pots and pans only. For an optimal heat distribution, the use of sandwich bottom cookware is recommended. The wok pan WP 400 001 cannot be used with this appliance. Appliance weight: approx. 27.

#### Connection

Total connected load 7.4 KW. Connecting cable 1.5 m without plug. Power consumption standby/display off 0.5 W.

## Characteristics

Product name/family Cooking zone ceramic Construction type Built-in Energy input Electric Total number of positions that can be used at the same time

Type of control setting devices Required niche size for installation (HxWxD)

Width of the appliance 793

Dimensions (HxWxD) 76 x 793 x 513 Dimensions of the packed product (HxWxD) 152 x 951 x 636 Net weight 27.200 Gross weight 29.1 Residual heat indicator separate Location of control panel Hob front Type of external control possibility Basic surface material Color of surface anthracite Color of frame Approval certificates AENOR, CE Length electrical supply cord 150 EAN code 4242006268794 Electrical connection rating 7400 Gas connection rating Fuse protection Voltage 220-240 Frequency

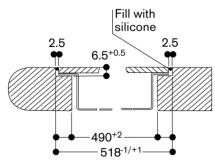
Consumption and connection features 2021-10-20 Page 1

60: 50

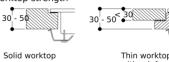


CX482100	
Full surface induction cooktop 400	
series	
Frameless	_
Width 80 cm	
2021-10-20	_
Page 2	

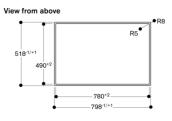
# **Cross-section**







Thin worktop with reinforced substructure



Longitudinal section

