

Color Variants

VK230114

Stainless steel control panel Width 28 cm

VK230134

Aluminium control panel Width 28 cm

Included accessories

- 2 x cooking insert
- 1 x glass cover.
- 1 x hand grip.
- 1 x residuary filter.
- 1 x water drain valve.

Optional accessories

FK023000

Pasta basket

VD201014

Brushed stainless steel appliance cover

Installation Accessories

AG060000

Drain installation set enables drainage of cooking liquid into a suitable receptacle

VV200014

Stainless steel connection strip for combination with further Vario cooktops

Product Variants

VK230134

Vario steamer 200 series Aluminium control panel Width 28 cm

VK230114 Vario steamer 200 series Stainless steel control panel

Width 28 cm

Can be combined with the cooktops of the Vario 200 series to a harmonic unity

Generous control panel for comfortable and secure operation Steaming in cooktop size Exact water temperature control from 45 °C to 95 °C

Cooking on two levels, without flavour transfer

Cooking zones

Water capacity 1 to 6 litres.

Handling

Function display.

Electronic water temperature control from 45 °C to 95 °C, in 5 °C steps. Steam cooking level with electronic steam control for pressureless cooking.

Features

Automatic boiling point detection. Motor-driven water drain valve 1/2". Electronic short-term timer up to 90

Special heating system.

Safety

Remaining time display. Child lock Operation indicator.

Automatic shut off.

Planning notes

Appliance dimensions: (W x D) 288 mm

Installation dimensions: (H x W x D) 280 mm x 268 mm x 490 mm

Access to drain in bottom cabinet is required.

Appliance is intended for fixed water outlet connection, but can be fitted without fixed connection by using the special accessory AG 060.

Seal the worktop cutout. Appliance can be snapped into the

worktop from above.
A minimum clearance of at least 200 mm from adjacent heat-sensitive furniture or contact surfaces must be observed or thermal insulation fitted. In case of suspended cabinets a ventilation hood must be installed above the steamer.

If a cover is fitted, the glass lid must be removed when closing it. VK 230 and VF 230 must not be installed directly next to each other. In combination with the downdraft ventilation VL 040/041, this must be planned on the right of VK. Appliance weight: approx. 11 kg.

Connection

Total connected load 2.3 kW. Connecting cable 1.7 m without plug.

Characteristics

Product name/family

Vario/Domino steam cooker

Built-in / Free-standing

Built-in

Energy input Electric

Type of control

Electronic

Type of control setting and signalling devices

Sword knobs

Required niche size for installation (HxWxD)

280 x 268 x 490

Width of the product (mm)

288

Dimensions of the product (mm)

280 x 288 x 523

Dimensions of the packed product

(HxWxD) (mm)

385 x 420 x 610

Net weight (kg)

Gross weight (kg)

12.7

Power on indicator

Location of control panel

Type of regulation Stepless energy regulated

Basic surface material

Stainless steel

Color of surface

Stainless steel

Color of frame

Approval certificates

Australia Standards, CE, Eurasian, G-Mark, Ukraine, VDE

Length electrical supply cord (cm) 170

EAN code 4242006190927

Consumption and connection features

Electrical connection rating (W)

Current (A)

16; 10 Voltage (V)

230-240

Frequency (Hz) 60; 50

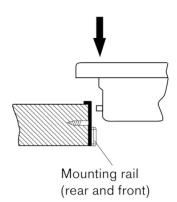
2019-10-29

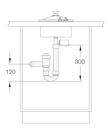
Page 1



VK230114 Vario steamer 200 series Stainless steel control panel Width 28 cm

2019-10-29 Page 2

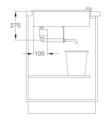




Drainage connection present in the bottom cupboard: Fixed connection without free fall section as per DIN 1986, Part 1. A non-return valve must be installed. Recommendation: AG 050 000 Drain installation set.



Drainage connection present in the bottom cupboard: Fixed connection with free fall section as per DIN 1986 Part 1. A non-return valve must be installed. Recommendation: Install a non-return valve. Recommendation: AG 050 000 Drain installation set.



Drainage into a water-collecting receptacle (e.g. saucepan). Only possible with AG 060 000 Drain installation set.

