

Color Variants

DF480162 fully integrated Height 81.5 cm

Included accessories

- 1 x baking tray spray head.
- 1 x glass holder rack.
- 1 x GN container insert.

Optional accessories

DA041160

DA042030

Silvercare cartridge for all dishwashers

Holder for long-stemmed glasses

Installation Accessories

DA021000

Hinge for all fully integrated diswashers GZ010011

Aqua stop extension (2 m long)

DF480162 Dishwasher 400 series

fully integrated

Height 81.5 cm



8 programmes with aqua sensor and 5 options, such as Power and Intensive: Clean and dry dishes in 57 minutes Intensive cleaning in the lower basket while protecting glassware in the upper basket

Flexible basket system with smooth running rails on all levels and cushioned closing of the upper and lower basket

Remaining time projection onto the kitchen floor

Perfectly illuminated interior Push-to-open function for perfect integration into handleless furniture

Very quiet: 43 dB Energy efficiency class A+++

Handling

Touch key operation. Time delay up to 24 hours. Remaining time projection.

Features

Perfectly illuminated interior. Glass protection with zeolite.

Aqua sensor.

Load sensor.

Automatic detergent function. Regeneration electronics.

Heat exchanger - Hygienic and efficient drying

Continuous flow heater. Triple filter system, self-cleaning. Soft lock.

Integrated WiFi module for digital services

(Home Connect).

The availability of the Home Connect functionality depends on the availability of the Home Connect Services in your country. Home Connect Services are not available in every country - for further information please check: www.home-connect.com

Programmes

8 programmes:

Auto 35 °C - 45 °C.

Auto 45 °C - 65 °C.

Auto 65 °C - 75 °C.

Intensive 70 °C.

Standard Eco 50 °C.

Night programme.

Quick wash 45 °C (29 min.).

Pre-rinse.

5 options: Intensive.

Power.

Half Load.

Hygiene. Extra Dry.

Features

Flexible basket system with smooth running rails on all levels and cushioned closing of the upper and lower basket.

Upper basket:

Over extension

Rackmatic with 3 levels, adjustable in

height up to 5 cm. 6 folding spines.

4 folding racks.

2 glass support bars.

Lower basket:

8 folding spines.

2 folding racks.

Dividable glass support. Cutlery basket.

Holder for long-stemmed glasses. Maximum dish sizes (upper/lower

basket)

Characteristics

Energy Efficiency Class

Energy Consumption for 100 cycles Eco Programme

Maximum number of place settings

The water consumption of the eco programme in liters per cycle

Programme duration

Airborne acoustical noise emissions

Airborne acoustical noise emission

class

Construction type

Height of removable worktop

Dimensions of the product (HxWxD)

Required niche size for installation

(HxWxD) 815-875 x 600 x 550

Approval certificates

CE. VDE

Depth with open door 90 degree

Adjustable feet Yes - all from front

Maximum adjustability feet

Adjustable plinth

both horizontal and vertical Net weight

Gross weight

54.0

Connection rating

2400

Fuse protection

Voltage

220-240

Frequency 50: 60

Length of electrical supply cord

Plug type

Gardy plug w/ earthing

Length inlet hose

Length outlet hose

EAN code

4242006277956

Installation type Full-integrated

Consumption and connection features

created on 2022-02-27

Page 1

12 place setting capacity. Maximum glass loading capacity 23 wine glasses.

Product rating

Energy efficiency class A+++ at a range of energy efficiency classes from A++ + to D.

From 9.5 I water.

From 0.8 kWh.

Noise level 43 dB (re 1 pW).

Planning notes

Height-adjustable feet.

Appliance plinth recess 100 mm (see drawing).

To display the remaining time projection, a minimum plinth protrusion must be present (40 mm + thickness of the furniture front).

The maximum plinth height must be reduced by 30 mm to provide an optimal display of the remaining time projection.

Rear feet adjustable at front. Door weight up to 8.5 kg. Door panel dimension dependent on plinth height of kitchen furniture.

Connection

Connecting cable plugable. Water connection with 3/4" screw joint. Connection to hot or cold water possible.

Power consumption standby/network 2

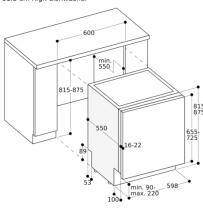
Power consumption left-on-mode 0.5 W. Power consumption off-mode 0.5 W. Time auto-standby/network 2 min. Left-on-mode duration 0 min. Please check the user manual for how

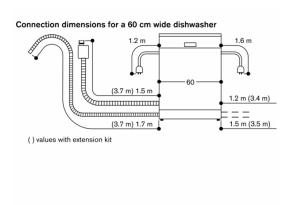
to switch off the WiFi module.

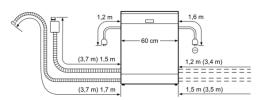


DF480162 Dishwasher 400 series fully integrated Height 81.5 cm created on 2022-02-27 Page 2

81.5 cm high dishwasher







() Werte mit Verlängerungssatz

