

**Color Variants** DF260100

**Fully integrated** 

Height 81.5 cm

Included accessories

Optional accessories

Installation Accessories

DA041061

DA042030

DA021000

DA231010

GH045010

GZ010011

m long)

Cutlery drawe

1 x baking tray spray head.

1 x stainless steel trim kit.

Silvercare cartridge for all dishwashers

Hinge for all fully integrated diswashers

Stainless steel-backed full glass door

Handle bar with 2 mounts, stainless

Extension for water inlet and outlet (2

steel, length 45 cm, height 49 mm, drilling distance 427 mm.

for 81.5 cm high dishwashers

Holder for long-stemmed glasses

DF260100 Dishwasher 200 series

Fully integrated Height 81.5 cm

Optimal protection for sensitive glassware by low temperature drying with zeolite, elaborated basket design and intelligent water softening 6 programmes with aqua sensor and 3 options, such as Power for cleaning and drying dishes from 57 minutes and Intensive for particularly thorough cleaning in the lower basket Flexible basket system **Bright interior lighting** Remaining time projection onto the kitchen floor Very quiet: 42 dB

#### Handling

TFT display indicating remaining or end time, refill for salt and rinsing agent, inflow of water. Touch key operation.

Flexible cycle time reduction, even during an active cycle. Personalisation function for storing individual combinations of programmes.

Information key with use indications. Time delay up to 24 hours Visual and acoustic end of programme indicator.

Remaining time projection.

## Technical Features

Bright interior lighting. Glass protection with zeolite. Agua sensor. Load sensor. Detergent recognition. Regeneration electronics. Heat exchanger. Continuous flow heater. Triple filter system. Soft lock. Agua stop.

## Digital Features

Programme assistant. Temporary noise reduction. Home network integration for digital services (Home Connect) wireless via WiFi.

The use of the Home Connect functionality depends on the Home Connect services, which are not available in every country. For further information please check: homeconnect.com

## **Programmes**

6 programmes:

Auto 35 °C - 45 °C. Auto 45 °C - 65 °C. Auto 65 °C - 75 °C. Eco 50 °C. Quick wash 45 °C (35 min.). Personalisation function (default setting: Pre-rinse). 3 options:

Intensive. Power. Half Load. Machine Care.

## **Features**

Flexible basket system. Upper basket:

Over extension. Optional extra cleaning area by activating additional spray nozzles. Rackmatic with 3 levels, adjustable in height up to 5 cm. 6 folding spines. 4 folding racks for optimal protection of glass. Lower basket:

8 folding spines. 2 folding racks for optimal protection of glass. Dividable glass support. Cutlery basket.

Maximum dish sizes (upper/lower basket)

#### Characteristics

Energy Efficiency Class (Regulation (EU) 2017/1369)

Energy Consumption for 100 cycles Eco Programme (EU 2017/1369) Maximum number of place settings (EU

2017/1369)

2017/1369)

The water consumption of the eco programme in liters per cycle (EU

Programme duration (EU 2017/1369)

Airborne acoustical noise emissions (EU 2017/1369)

42

Airborne acoustical noise emission class (EU 2017/1369)

Energy efficiency class

Cleaning performance

Water consumption

Total annual energy consumption

Estimated annual consumption (220 standard cycles) energy 180

Total annual water consumption 220 days

2090

Built-in / Free-standing

Built-in

Removable top

Door panel options

Height with worktop

Height of the product

Adjustable feet

Yes - all from front

Maximum adjustability feet

Adjustable plinth

Net weight

**Gross weight** 

Connection rating

Fuse protection

Voltage

Frequency

Length electrical supply cord

Plug type

Gardy plug w/ earthing

Length inlet hose

Length outlet hose

Hidden heating element

Water protection system description Triple water protection 24h

Child saftety devices Nο

Water softener

Top basket type

Adjustable upper basket

Rackmatic 3-stage

Bottom basket type

3rd Rack

retrofit

Optional accessories

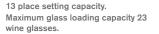
DA043000, DA041061, DA042030

Included accessories 2

baking-sheet spray head grey, s/s decorative strips, vapor barrier plate

Number of place settings

Color / Material panel



# Consumption data

Energy efficiency class C at a range of energy efficiency classes from A to G. From 9.5 I water. From 0.82 kWh.

### Planning notes

Noise level 42 dB (re 1 pW).

Height-adjustable feet. Appliance plinth recess 100 mm (see drawing).

To display the remaining time projection, a minimum plinth protrusion is required (40 mm + thickness of the furniture front).

The maximum plinth height must be reduced by 30 mm to provide an optimal display of the remaining time projection.

Rear feet adjustable at front. Door weight up to 8.5 kg. Door panel dimension dependent on plinth height of kitchen furniture.

#### Connection

Total connected load 2000-2400 W. Connecting cable pluggable. Water connection with 3/4" screw joint. Connection to hot or cold water possible.

Power consumption standby/network 2.0 W.

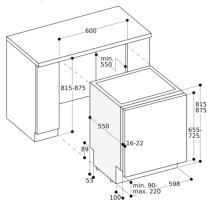
Power consumption left-on-mode 0.5 W. Power consumption off-mode 0.5 W. Time auto-standby/network 2 min. Left-on-mode duration 0 min. Please check the user manual for how to switch off the WiFi module.



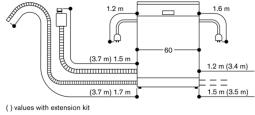
DF260100 Dishwasher 200 series Fully integrated Height 81.5 cm 2023-03-07

Page 2

81.5 cm high dishwasher



## Connection dimensions for a 60 cm wide dishwasher



() values with extension kit

