

**Color Variants** 

RF411301 Fully integrated Niche width 45.7 cm, Niche height 213.4

### Included accessories

1 x ice cube scoop.

### Installation Accessories

RA421110

Stainless steel door panel with handle

RA425110

Handle bar, stainless steel, long

RA460020

Connecting element for vertically split appliance fronts (for a flush front).

RF411301 Vario freezer 400 series

Fully integrated

Niche width 45.7 cm, Niche height 213.4

Stainless steel interior Generous lighting concept Integrated ice maker with fixed inlet water connection Solid aluminium door racks Net volume 222 litres Energy efficiency class A+

#### Handling

Electronic temperature control with digital display

#### **Technical Features**

Dynamic cold air distribution. Automatic defrosting with defrost water evaporation.

Rest mode certified by Star-K. Open-door and malfunction alarm.

### Freezing

No-frost technology with fast freezing. Temperature adjustable from -16 °C to -24 °C.

4-star freezer compartment. Freezing capacity 18 kg/24 h. Storage time after a malfunction 10 h. 4 solid metal shelves, 3 of which are manually adjustable. 2 fully extendable drawers with

transparent front, 1 of which large, 1 regular. Bright interior lighting with light pillars.

4 height-adjustable door racks, 1 of which is extra deep.

1 door rack with transparent front flap.

### Ice maker

Integrated, with fixed inlet water connection.

Can be switched off.

Ice cube production approx. 1.4 kg/24

Removable ice storage container with approx. 4 kg capacity.

# Consumption data

Energy efficiency class A+ at a range of energy efficiency classes from A+++ to

Energy consumption 319 kWh/year. Noise level 41 dB (re 1 pW).

# Planning notes

Flat hinge.

Door hinge left, reversible. Door opening angle of 115°, fixable at

Max. door panel weight 56 kg. Shut-off valve for water connection must be planned next to the appliance and always be accessible. If the water pressure exceeds 0.8 MPa (8 bar), connect pressure relief valve between water tap and hose set.

## Connection

Total connected load 0.366 kW. Connecting cable 3.0 m, pluggable. Water inlet Supply hose 3.0 m with 3/4 " connection.

Water pressure 2 to 8 bar.

#### Characteristics

Product category

Upright freezer

Built-in / Free-standing

Built-in

Color / Material body

Frost free system

Climate class

Door panel options

Not possible

Width of the product (mm)

Depth of the product

Dimensions of the packed product (HxWxD) (mm)

2270 x 740 x 550

Required niche size for installation

(HxWxD) 2134.0 x 457.0 x 610

Warning signal / malfunction

No signal

Defrost process

Cover door installation system

Fixed-mounted

Number of drawers/baskets (Stck)

Number of freezing flaps (Stck)

Lockable door

Thermometer freeze section

Digital

Liaht

Length electrical supply cord (cm)

Door hinge Left reversible

Net weight (kg)

129.559

Gross weight (kg)

143.0

Multi-Flow Air Tower

Number of compressors

Number of independent cooling systems

Economy setting

Fast freezing switch

Number of Door Bins - Freezer

Door bin adjustability - Freezer

Tilt-out door bins in freezer Number of shelves - Freezer

Door bin adjustability - Freezer

Shelf Material - Freezer

Reversible Door Hinge

## Consumption and connection features

Connection Rating (W)

Current (A)

Frequency (Hz)

Approval certificates

CE, VDE

Energy consumption (kWh) Total annual energy consumption (kWh)

Universal Product Code

825225956044

Main colour of product

Door panel options

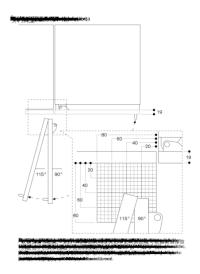
Installation typology

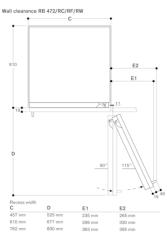
Noise level (dB)

RF411301 Vario freezer 400 series Fully integrated

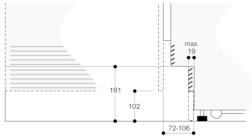
Niche width 45.7 cm, Niche height 213.4 cm

2019-10-23 Page 2





# Base detail



Based on the standard height of the appliance, the height of the plinth is 102 mm. Maximum thickness of the plinth is 19 mm.